## JIEJIE MICROELECTRONICS CO., LTD.

# JEER6006ZCT EPI SUPERFAST SOFT RECOVERY RECTIFIER

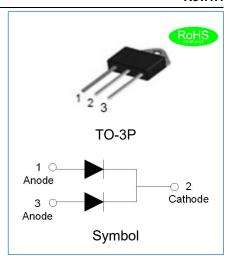
Rev.1.1

#### **DESCRIPTION**

- Plastic package has underwriters laboratory flammability classification 94V-0
- ♦ Lead free in comply with EU RoHS 2011/65/EU directives
- ♦ Low reverse leakage current
- ♦ Superfast recovery time and soft recovery characteristics
- ♦ Low recovery loss

#### **MECHANICAL DATA**

- ♦ Case: TO-3P molded plastic over passivated junction
- ♦ Terminals: Solder plated, solderable per J-STD-002
- ♦ Internally constructed isolated package is offered for ease of heat sinking with highest isolation voltage
- ♦ Weight:4.805gram



#### **ABSOLUTE MAXIMUM RATING** (Rating at 25℃ case temperature unless otherwise specified.)

Parameter	Symbol	JEER6006ZCT	Unit
Maximum repetitive peak reverse voltage	V <sub>RRM</sub>	600	٧
Maximum RMS voltage	VRMS	420	V
Maximum DC blocking voltage	V <sub>DC</sub>	600	V
Average forward current at T <sub>C</sub> =100°C	I <sub>F(AV)</sub>	60	Α
Peak forward surge current: 10ms single half sine-wave superimposed on rated load(per diode)		180	
Peak forward surge current: 8.3ms single half sine-wave superimposed on rated load(per diode)	- I <sub>FSM</sub>	200	A
Junction temperature and storage temperature range	$T_j, T_{stg}$	-55 to +150	$^{\circ}$

#### **ISOLATION CHARACTERISTICS**

Symbol	Parameter	Conditions	Min.	Тур.	Max.	Unit
V <sub>isol(RMS)</sub>	RMS isolation voltage	50Hz≤f≤60Hz;RH≤65%;from all pins to external heatsink; sinusoidal waveform; clean and dust free	-	-	2500	V
C <sub>isol</sub>	Isolation capacitance	from cathode to external heatsink	-	10	-	pF




### **ELECTRICAL CHARACTERISTICS**(Rating at $25^{\circ}$ C case temperature unless otherwise specified.)

Parameter			Min.	Тур.	Max.	Unit
F	T <sub>j</sub> =25℃	.,	-	1.65	2.0	V
Forward voltage @I <sub>F</sub> =30A	T <sub>j</sub> =150℃	V <sub>F</sub>	-	1.35	-	
Reverse current at rated DC	Tj=25℃		-	-	5	
blocking voltage	T <sub>j</sub> =150℃	l <sub>R</sub>	-	-	400	μA
	I <sub>F</sub> =30A,V <sub>R</sub> =30V, di/dt=200A/μs,T <sub>j</sub> =25°C		-	41	90	ns
Reverse recovery time	I <sub>F</sub> =30A,V <sub>R</sub> =200V, di/dt=200A/μs,T <sub>j</sub> =25°C	t <sub>rr</sub>	-	51	-	
	I <sub>F</sub> =30A,V <sub>R</sub> =200V, di/dt=200A/μs,T <sub>j</sub> =125℃		-	90	-	
Dock reverse receivers current	I <sub>F</sub> =30A,V <sub>R</sub> =200V, di/dt=200A/μs, T <sub>j</sub> =25°C		-	5.5	-	_
Peak reverse recovery current	I <sub>F</sub> =30A,V <sub>R</sub> =200V, di/dt=200A/μs, T <sub>j</sub> =125℃	- I <sub>RM</sub>	-	12.5	-	Α
December of the same	I <sub>F</sub> =30A,V <sub>R</sub> =200V, di/dt=200A/μs, T <sub>j</sub> =25℃		-	160	-	
Recovered charge	I <sub>F</sub> =30A,V <sub>R</sub> =200V, di/dt=200A/μs, T <sub>j</sub> =125℃	Q <sub>r</sub>	-	580	-	nC

#### THERMAL RESISTANCES

Symbol	Parameter	Min.	Тур.	Max.	Unit
$R_{\text{th(j-c)}}$	Thermal resistance from junction to case	-	2	-	°C/W

#### **MARKING**



EER	EPI Superfast Recovery Rectifier
60	I <sub>F(AV)</sub> =60A
06	V <sub>RRM</sub> : 600V
Z	Package: TO-3P
СТ	Common cathode

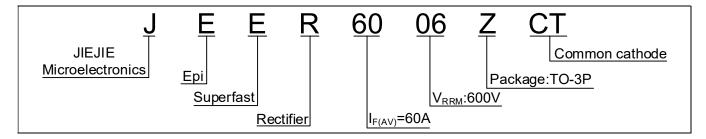
 $\underline{\mathbf{x}}$ H1: Month, 1, 2, 3  $\sim$  9, A, B, C

3<u>x</u>1:

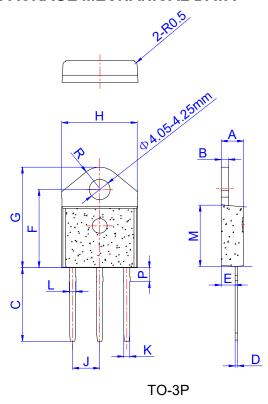
_	<u></u> · ·						
	2018	2019	2020	2021	2022	2023	2024
	Н	I	J	K	L	М	Ν
	2025	2026	2027	2028	2029	2030	
	0	Р	Q	R	S	Т	

3Hx: Batch number

#### **ORDERING INFORMATION**



#### **PACKAGE MECHANICAL DATA**

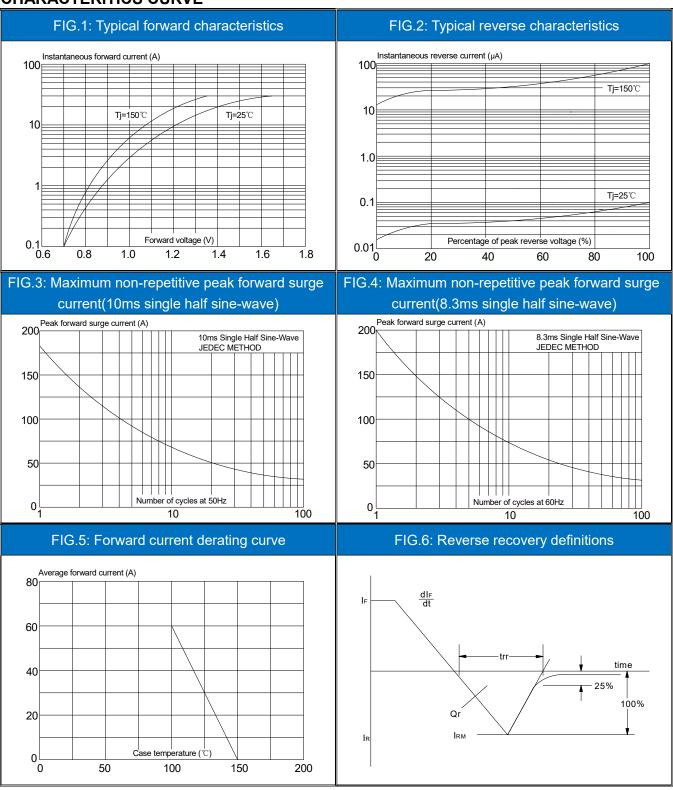


	Dimensions					
Ref.	Millimeters			Inches		
	Min.	Тур.	Max.	Min.	Тур.	Max.
Α	4.40		4.60	0.173		0.181
В	1.45		1.55	0.057		0.061
С	14.35		15.60	0.565		0.614
D	0.50		0.70	0.020		0.028
E	2.70		2.90	0.106		0.114
F	15.80		16.50	0.622		0.650
G	20.40		21.10	0.803		0.831
Н	15.10		15.50	0.594		0.610
J	5.40		5.65	0.213		0.222
K	1.10		1.40	0.043		0.055
L	1.35		1.50	0.053		0.059
М	12.37		12.77	0.487		0.503
Р	2.80		3.00	0.110		0.118
R		4.35			0.171	

#### **PACKAGE INFORMATION-TO-3P**

OUTLINE	UNIT WEIGHT (g/PCS) typ.	TUBE (PCS)	PER CARTON (PCS)
TUBE	4.805	30	2,250

#### **CHARACTERITICS CURVE**





JieJie products are not designed for, and shall not be used for, any purpose (including, without limitation, automotive, military, aerospace, medical, life-saving, life-sustaining or nuclear facility applications, devices intended for surgical implant into the body, or any other application in which the failure or lack of desired operation of the product may result in personal injury, death, or property damage) other than those expressly set forth in applicable JieJie product documentation. Warranties granted by JieJie shall be deemed void for products used for any purpose not expressly set forth in applicable JieJie documentation. JieJie shall not be liable for any claims or damages arising out of products used in applications not expressly intended by JieJie as set forth in applicable JieJie documentation. The sale and use of JieJie products is subject to JieJie terms and conditions of sale, unless otherwise agreed by JieJie.

Information furnished in this document is believed to be accurate and reliable. However, Jiangsu JieJie Microelectronics Co., Ltd. assumes no responsibility for the consequences of use without consideration for such information nor use beyond it.

Information mentioned in this document is subject to change without notice, apart from that when an agreement is signed, Jiangsu JieJie complies with the agreement.

Products and information provided in this document have no infringement of patents. Jiangsu JieJie assumes no responsibility for any infringement of other rights of third parties which may result from the use of such products and information.

This document is the 1.1st version which is made in 5-Sept.-2022. This document supersedes and replaces all information previously supplied.

is a registered trademark of Jiangsu JieJie Microelectronics Co., Ltd. Copyright ©2022 Jiangsu JieJie Microelectronics Co., Ltd. Printed All rights reserved.