JEER3006AL EPI SUPERFAST RECOVERY RECTIFIER

DESCRIPTION

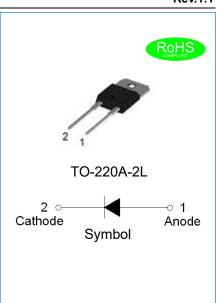
- Plastic package has underwriters laboratory flammability classification 94V-0
- ♦ Lead free in comply with EU RoHS 2011/65/EU directives
- ♦ Low reverse leakage current
- ♦ Superfast recovery time and soft recovery characteristics
- ♦ Low recovery loss
- Applications for discontinuous current mode (DCM) power factor correction (PFC), active PFC in air conditioner, high frequency switched-mode power supplies
- Insulation (2500V_{RMS}) allows placement on same heatsink as mosfet and flexible heatsinking on common or separate heatsink

MECHANICAL DATA

- ♦ Case: TO-220A-2L molded plastic over passivated junction
- ♦ Terminals: Solder plated, solderable per J-STD-002
- ♦ Internally constructed isolated package is offered for ease of heat sinking with highest isolation voltage
- ♦ Weight:2.1 gram

ABSOLUTE MAXIMUM RATING (Rating at 25°C case temperature unless otherwise specified.)

Parameter	Symbol	JEER3006AL	Unit	
Maximum repetitive peak reverse voltage	V _{RRM}	600	V	
Maximum RMS voltage	VRMS	420	V	
Maximum DC blocking voltage	V _{DC}	600	V	
Average forward current at $T_{C}\text{=}100^{\circ}\text{C}$	I _{F(AV)}	30	А	
Peak forward surge current: 10ms single half sine-wave superimposed on rated load		180		
Peak forward surge current: 8.3ms single half sine-wave superimposed on rated load	- I _{FSM}	200	A	
Junction temperature and storage temperature range	T_{j}, T_{stg}	-55 to +150	°C	



Rev.1.1

ISOLATION CHARACTERISTICS

Symbol	Parameter	Conditions	Min.	Тур.	Max.	Unit
		50Hz≤f≤60Hz;RH≤65%;from	nk;			
V	RMS isolation voltage	all pins to external heatsink;		_	2500	V
V _{isol(RMS)}	RIVIS ISUIALION VOILAYE	sinusoidal waveform; clean and dust free	-	2500	v	
	Isolation capacitance	from cathode to external	10	10		L
C _{isol}		heatsink	-	10	-	pF

ELECTRICAL CHARACTERISTICS (Rating at 25°C case temperature unless otherwise specified.)

Parame	ter	Symbol	Min.	Тур.	Max.	Unit
Ferward valtage @L=204	T j =25 ℃	V	-	1.65	2.0	V
Forward voltage @I _F =30A	Tj=150℃	VF	-	1.35	-	
Reverse current at rated DC	nt at rated DC Tj=25°C -	-	-	5		
blocking voltage	Tj=150℃	I _R	-	-	400	μA
	I _F =0.5A,I _R =1A,I _{rr} =0.25A		-	-	35	ns
	I _F =30A,V _R =30V, di/dt=200A/μs,Tj=25℃	t _{rr}	-	41	90	
Reverse recovery time	I _F =30A,V _R =200V, di/dt=200A/μs,Tj=25℃		-	51	-	
	I _F =30A,V _R =200V, di/dt=200A/µs,T _j =125℃		-	90	-	
Dook roveroe recovery ourrent	I _F =30A,V _R =200V, di/dt=200A/μs, Tj=25℃	, Tj=25℃ - 0V, -	-	5.5	-	A
Peak reverse recovery current	I _F =30A,V _R =200V, di/dt=200A/μs, Tj=125℃		-	12.5	-	
De como de harros	I _F =30A,V _R =200V, di/dt=200A/μs, Tj=25℃	Qr	-	160	-	
Recovered charge	l _F =30A,V _R =200V, di/dt=200A/μs, T _j =125℃		-	580	-	nC

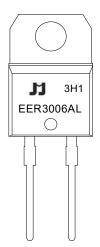
THERMAL RESISTANCES

Symbol	Parameter	Min.	Тур.	Max.	Unit
R _{th(j-c)}	Thermal resistance from junction to case	-	1.5	-	°C/W

JEER3006AL

JieJie Microelectronics CO., Ltd.

MARKING



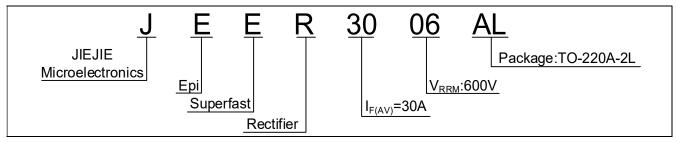
EER	EPI Superfast Recovery Rectifier			
30	IF(AV)=30A			
06	V _{RRM} :600V			
AL	Package: TO-220A-2L			

<u>x</u>H1: Month, 1, 2, 3 \sim 9, A, B, C 3x1:

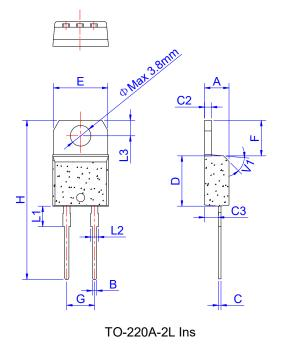
-							
	2018	2019	2020	2021	2022	2023	2024
	Н	I	J	K	L	М	Ν
	2025	2026	2027	2028	2029	2030	
	0	Р	Q	R	S	Т	
~							

3H<u>x</u>: Batch number

ORDERING INFORMATION



PACKAGE MECHANICAL DATA



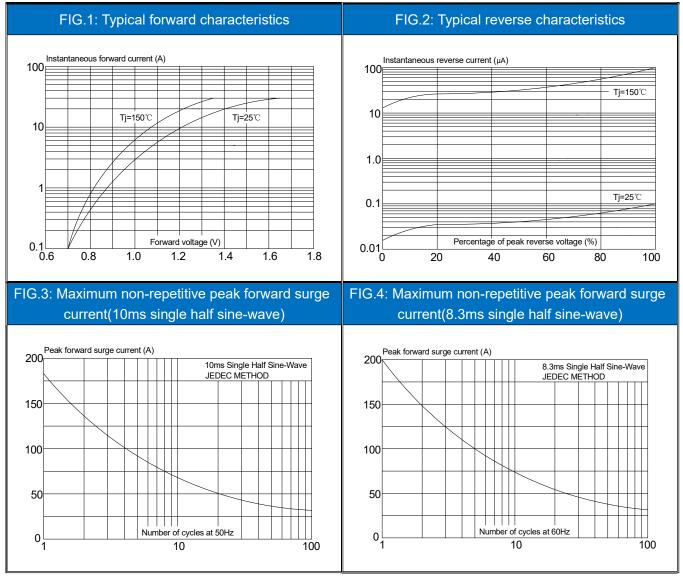
Dimension						
Ref.	Millimeters			Inches		
	Min.		Max.	Min.	Тур.	Max.
Α	4.40		4.60	0.173		0.181
В	0.61		0.88	0.024		0.035
С	0.46		0.70	0.018		0.028
C2	1.21		1.32	0.048		0.052
C3	2.40		2.72	0.094		0.107
D	8.60		9.70	0.339		0.382
E	9.80		10.4	0.386		0.409
F	6.55		6.95	0.258		0.274
G		5.08			0.1	
Н	28.0		29.8	1.102		1.173
L1		3.75			0.148	
L2	1.14		1.70	0.045		0.067
L3	2.65		2.95	0.104		0.116
V1		45°			45°	



PACKAGE INFORMATION- TO-220A-2L

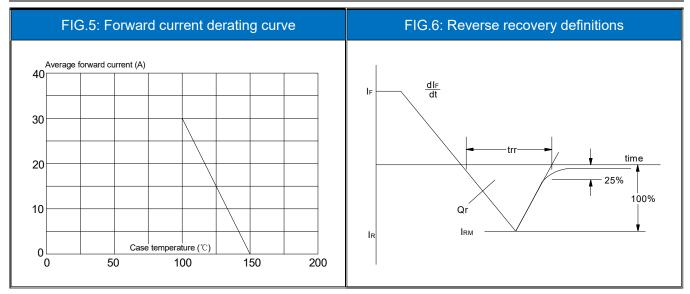
OUTLINE	UNIT WEIGHT (g/PCS) typ.	TUBE (PCS)	PER CARTON (PCS)
TUBE	2.1	50	5,000

CHARACTERITICS CURVE



JEER3006AL

JieJie Microelectronics CO., Ltd.



JieJie products are not designed for, and shall not be used for, any purpose (including, without limitation, automotive, military, aerospace, medical, life-saving, life-sustaining or nuclear facility applications, devices intended for surgical implant into the body, or any other application in which the failure or lack of desired operation of the product may result in personal injury, death, or property damage) other than those expressly set forth in applicable JieJie product documentation. Warranties granted by JieJie shall be deemed void for products used for any purpose not expressly set forth in applicable JieJie documentation. JieJie shall not be liable for any claims or damages arising out of products used in applications not expressly intended by JieJie as set forth in applicable JieJie documentation. The sale and use of JieJie products is subject to JieJie terms and conditions of sale, unless otherwise agreed by JieJie.

Information furnished in this document is believed to be accurate and reliable. However, Jiangsu JieJie Microelectronics Co., Ltd. assumes no responsibility for the consequences of use without consideration for such information nor use beyond it.

Information mentioned in this document is subject to change without notice, apart from that when an agreement is signed, Jiangsu JieJie complies with the agreement.

Products and information provided in this document have no infringement of patents. Jiangsu JieJie assumes no responsibility for any infringement of other rights of third parties which may result from the use of such products and information.

This document is the 1.1st version which is made in 16-Sept.-2022. This document supersedes and replaces all information previously supplied.

is a registered trademark of Jiangsu JieJie Microelectronics Co., Ltd. Copyright ©2022 Jiangsu JieJie Microelectronics Co., Ltd. Printed All rights reserved.